## HI & WELCOME!

PRINT & PAPER: best on white paper, size A4 or US Letter, portrait format, black

#### CHECKLIST 'THE BOARD': (5 pages)

- checklist, game rules (2 pages)
- game board (1 page)
- pieces (2 pages)
- Cut out the game board and pieces.
- You also need **3 dice** and for writing scores: **paper** and **pen**.

TIP: print or stick all the necessary parts on thicker paper or cardboard!

# THE BOARD Contents, preparing the game, object of the game

#### **Contents:**

- 1 game board
- 16 numbered pieces (from 3 to 18)
- 3 dice, paper and pen

#### Preparing the game:

- Place the numbered pieces on the board (same numbered field).
- One of the players receives paper and pen for writing rounds and scores.
- Choose a start-player (e.g.: the youngest, the one who rolls the highest number,...).
- The start-player receives the 3 dice.

#### Object of the game:

Winner is who first collects a certain number of pieces!

3 players: 7 pieces

- 4 players: 6 pieces
- 5 players: 5 pieces

# THE BOARD Course and rules of the game:

The start-player begins: 1) choose board or opponent - 2) roll dice - 3) collect piece (or not) – next player ... proceed clockwise.

## BOARD OR OPPONENT:

**BEFORE you roll dice**: choose and declare whether you want to collect pieces from:

- the board or
- from a certain opponent

(At the beginning, there are more pieces on the board, so you will want to play against an opponent later, when s/he has already several pieces you could take away)

### ROLL DICE:

roll the 3 dice at one go. Then add up the numbers.

If you roll 3 of a kind, you may roll dice again!

(Finish playing your first throw, then choose board or opponent and roll dice again...)

# COLLECT PIECES:

#### BOARD:

- Take the piece with the added number you rolled from the board and place it on the table in front of you (visible for the other players).

- If the piece is no longer on the board or you already have the piece: you receive nothing and it's the next player's turn...

#### **OPPONENT:**

- The added number you rolled is the same as the opponent's piece: you receive the piece!

- The added number you rolled is the same as your own piece: the opponent receives your piece!

## END OF THE GAME:

a turn is finished as soon as a player has a certain number of pieces! (see object of the game: 3 players: 7 pieces, 4 players: 6 pieces, 5 players: 5 pieces)

A turn takes between 2 and 20 minutes – depending on what/who players choose and luck!

### MORE TURNS:

Next turn: Place all pieces on the board. Start-player is the winner of the previous turn.

#### Scoring:


<u>Points:</u> before you start playing, set the points you need for winning: e.g.: 21 points After a turn, write down how many pieces each player has collected. The player who first has 21 wins! <u>Turns:</u> before you start playing, set the number of turns you want to play. After a turn, write down how many pieces each player has collected. The player with the most points wins!

### VARIATIONS:

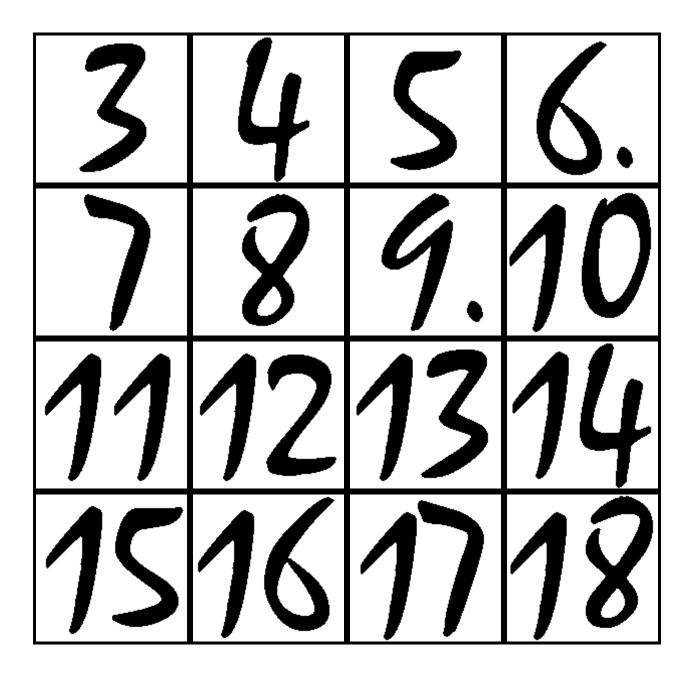
- Object: more pieces.

- Board: The added number you rolled is the same as your own piece: you lose your piece! Place it back on the board.

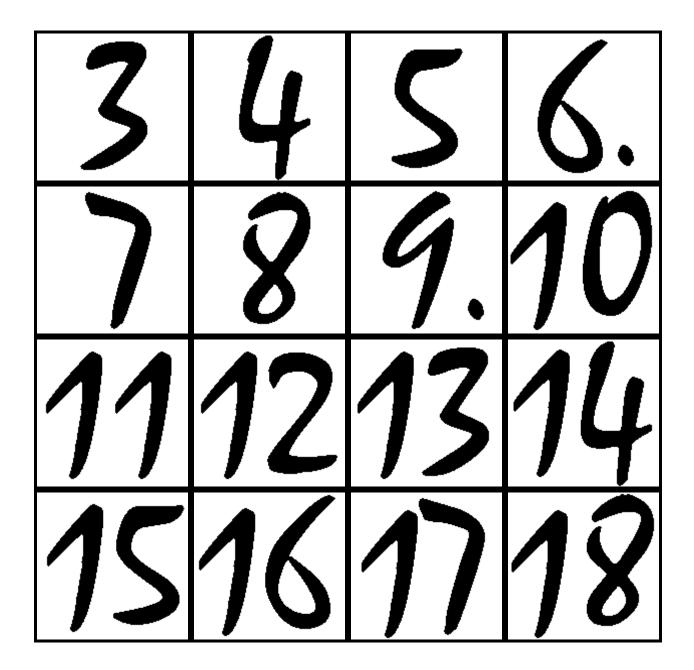
## game board



pieces:



### spare pieces:



FINISHED! Thank you for using our services. HAVE FUN!